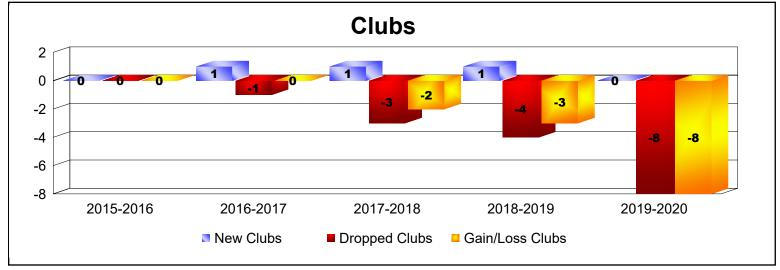
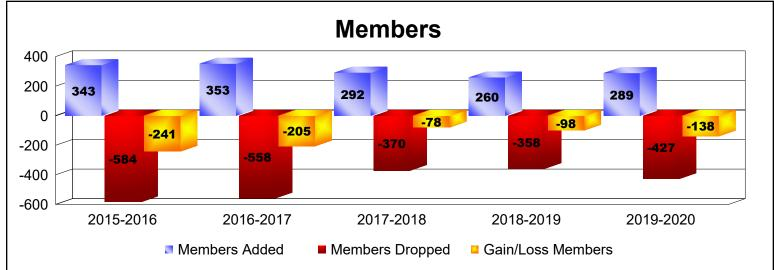
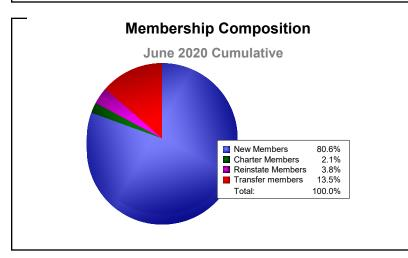
District 333 C

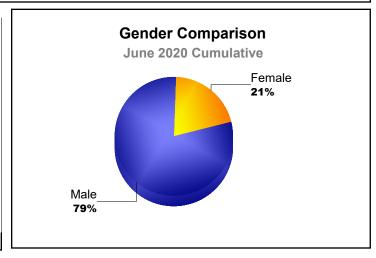
As of June 2020 Cumulative

Year	New Clubs	Dropped Clubs	Gain/ Loss Clubs	New Members	Charter Members	Reinstate Members	Transfer Members	Total Member Added	Total Members Dropped	Gain/ Loss Members
2015-2016	0	0	0	327	0	11	5	343	-584	-241
2016-2017	1	-1	0	309	25	12	7	353	-558	-205
2017-2018	1	-3	-2	255	28	5	4	292	-370	-78
2018-2019	1	-4	-3	214	25	6	15	260	-358	-98
2019-2020	0	-8	-8	233	6	11	39	289	-427	-138
Average	1	-3	-3	268	17	9	14	307	-459	-152









MBR0065 Page 1 of 1 7/7/2020 3:43:57AM